
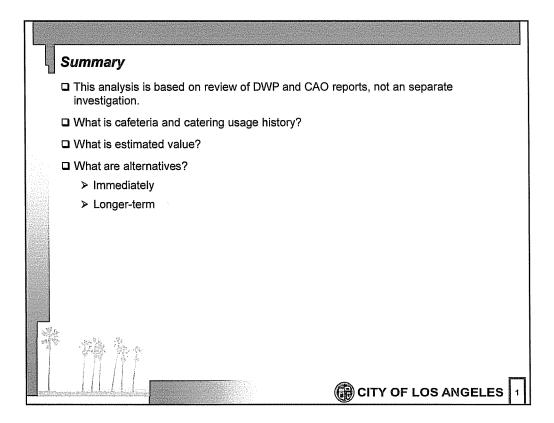
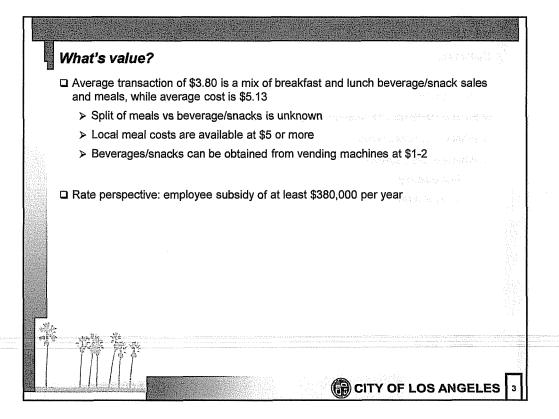
13-1721

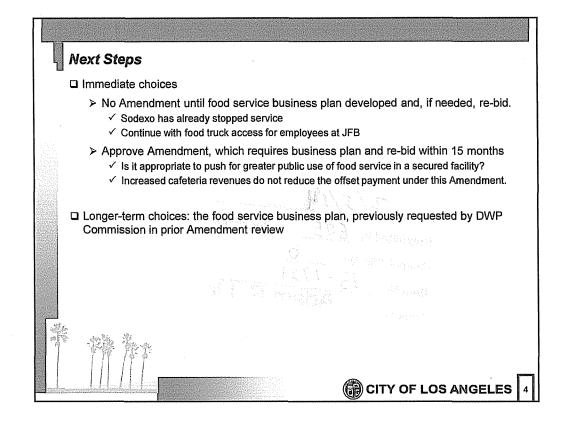




	Over last 22-24 months
Daily transactions in cafeteria	1,200 per day
Average transactions per JFB employee	0.54
Average \$ transaction	\$3.80
Cafeteria revenue per month	\$90,000 per month
Catering per month	\$1,100 per month
Catering and emergency food service commitment per month	Was \$40,000 per month Proposing \$33,250 per mont
Offset payment per month	\$31,000 per month
Offset per cafeteria transaction	\$1.33 per transaction
\mathbf{v}_{i}	



١,



10 Date: 2/5/14 Submitted in_<u><u><u>R</u></u>Committee</u> Council File No: 6 Item No: 13 - 172 Deputy: Adam R. Lid Deputy:_ .